

Masonite® Interior Door Offering

Masonite and BWI Distribution are committed to delivering unsurpassed performance in interior and exterior doors and glass products. We provide much more than a door; we deliver a total experience, giving you a complete line of products, services and support tools designed to enhance curb appeal and the interior aesthetics of a home.

We are your leading source for the latest trend insights and design ideas, delivering distinctive doors that complement any style and personal taste. From the crisp, clean lines of our Heritage Series, to the versatility of our molded panel collection, we offer a breadth of interior doors to meet any design, performance and material need. It's never been easier to find the perfect door for your home.

Solid Core Doors // 02
Interior Doors // 04

Heritage Series... // 08
West End Collection.. // 10
Molded Panel Doors // 12

Flush Series // 14
Emerald. "Green" Doors // 15
Design and Size Options // 16





Safe 'N Sound.

THE NEW STANDARD SOLID CORE DOORS

We are on a mission to put solid core doors in every home. Made of solid material all the way through, they feel more substantial and block sound more effectively. For minimal cost, solid core doors create a dramatic improvement in overall quality.

- Solid core doors are SOUND REDUCING they block sound more efficiently than hollow doors.
- ► Solid core doors are simply built better with a strength you can FEEL the moment you open the door.
- Solid core doors are DURABLE, able to withstand the dents and dings of normal wear.

It's time for a better door experience.

Make solid core doors the STANDARD.

Be sure to specify Hollow Core or Solid Core when ordering Interior Doors.

Interior Doors

AT A GLANCE

Our dedication to superior craftsmanship allows us to deliver unsurpassed quality and value in interior doors. We offer a comprehensive selection of door styles—all crafted with exacting attention to detail.

LIVINGSTON.



Unique, versatile, and timeless design perfect for any style of home.



HERITAGE SERIES,



 Celebrate traditional craftsmanship with clean lines that blend seamlessly with their surroundings.



WEST END COLLECTION.



Embrace the beauty of minimalism with the sophisticated, streamlined look of embossed lines.



MOLDED PANEL DOORS



Add a defining element to any space with familiar designs that offer timeless appeal.





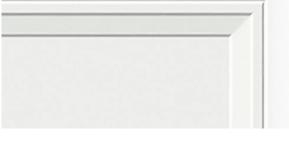


Livingston.

LIVINGSTON_{TR}







- Unique, versatile and timeless design perfect for any style of home
- ▶ Smooth, primed surface ideal for painting
- Full range of passage and bifold doors
- Safe 'N Sound solid core construction available for better durability, sound reduction and the heft and feel of a wood door
- ▶ 20-minute fire-rating doors available for select heights & designs (1-3/4" width only)



HERITAGE SERIES...

AUTHENTIC ARCHITECTURAL DETAIL







- Clean lines convey traditional craftsmanship and blend seamlessly into surroundings
- ▶ Smooth, primed surface ideal for painting
- ▶ Full range of passage and bifold doors
- Safe 'N Sound, solid core construction available for better durability and sound reduction with the heft and feel of a wood door
- ▶ 20-minute fire-rated doors available for select heights and designs (1-3/4" width only)



West End Collection, is not available for use with double-door applications. Due to our manufacturing process, the horizontal alignment for our bifolds may fall within a 3/16" tolerance.

WEST END COLLECTION.







- A streamlined look and sophisticated, embossed lines embody minimalism
- ► Smooth, primed surface ideal for painting
- ► Full range of passage and bifold doors
- Safe 'N Sound solid core construction available for better durability and sound reduction with the heft and feel of a wood door
- ▶ 20-minute fire-rated doors available for select heights and designs (1-3/4" width only)



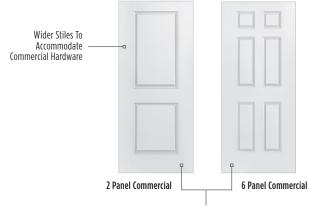
MOLDED PANEL DOORS







- Familiar designs with universal appeal add a defining element to any space
- Perfect for painting
- ▶ Full range of passage and bifold doors
- Safe 'N Sound, solid core construction available for better durability and sound reduction with the heft and feel of a wood door
- ▶ 20-minute fire-rated doors available for select heights and designs (1-3/4" width only)



10+" Bottom Rail Satisfies ADA Requirements

FLUSH SERIES

DURABLE. LOW MAINTENANCE.








veneer available

Hardwood

Primed MDF 0ak Birch

Eco-Friendly Engineered Emerald "Green" Doors



LEED V4 CREDIT	SAFE 'N S	SAFE 'N SOUND, EMERALD,		HOLLOW CORE EMERALD	
	Molded Panel	Flush Primed MDF	Molded Panel	Flush Primed MDF	
Home					
Environmentally preferable products	•	•	•	•	
Low-emitting products	•		•	•	
New Construction					
Building product disclosure and optimization—sourcing of raw materials	•	•	•	•	
Low-emitting materials	•	•	•	•	
Acoustic performance	•	•			

TECHNICAL & SUPPORT INFORMATION ON EMERALD, "GREEN"

- ▶ This product contributes to satisfying the credits of the U.S. Green Building Council's LEED. Green Building Rating System.. For current applicable LEED, standards, visit www.usgbc.org.
- ▶ Evaluations of Green Certifications are provided as a courtesy for Masonite customers. Further confirmation should be completed on a project basis by consulting the certification guidelines or contacting an association representative for verification.
- ▶ USGBC, and LEED, are registered trademarks of the U.S. Green Building Council.